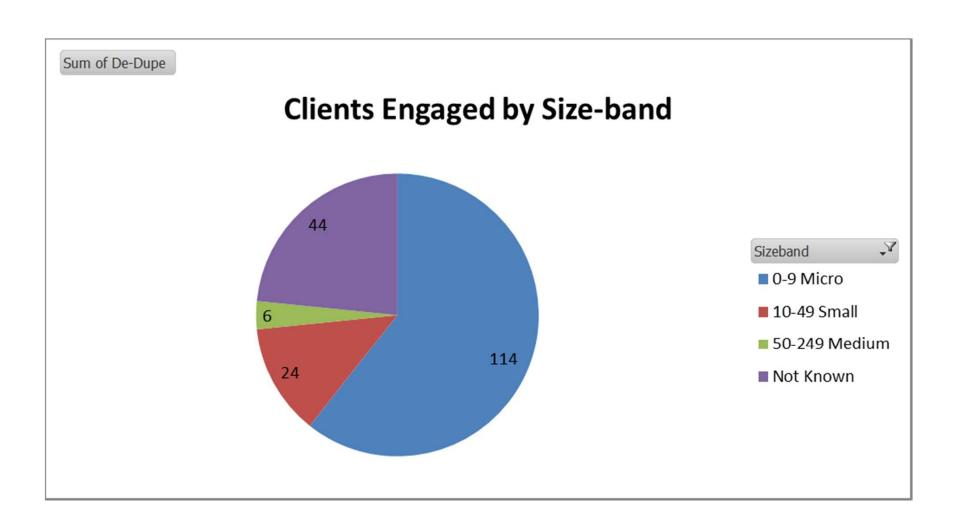
#### **Appendix A**

# Business Lincolnshire Growth Hub Adviser Update

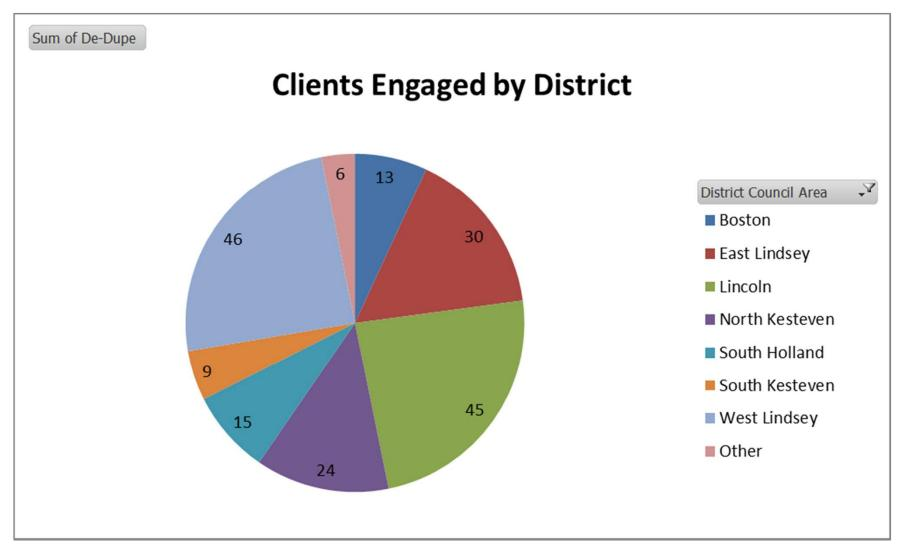
# **Current State of Play**

	YTD	Last Period	Growth	Target	Distance to Travel	% Achieved YTD
	25-Aug-15	19-Jun-15				
No of businesses engaged	188	90	98	660	472	28.48%
No of businesses assisted (2 hours)	103	53	50	330	227	31.21%
No of company specific diagnostics	75	46	29	250	175	30.00%
No of Training Needs Analysis	6	5	1	100	94	6.00%
No of jobs created	0	0	0	40	40	0.00%
No of jobs safeguarded.	0	0	0	40	40	0.00%

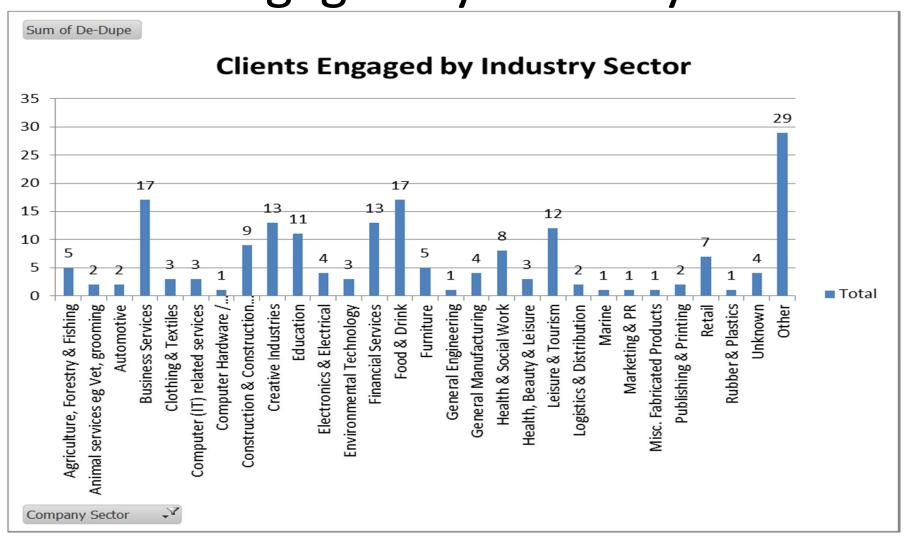
# Client Engaged by Size Band



### Client Engaged by District



## Client Engaged by Industry Sector



### Referral Source of Clients Engaged

